Vol. 8, No. 4, 2014

Chemistry

Anatoliy Ranskiy and Natalia Didenko

DIRECT SYNTHESIS OF CUPRUM(II) COMPLEX COMPOUNDS BASED ON THIOAMIDE LIGANDS

Vinnytsa National Technical University 95, Khmelnitske Ave., 21021 Vinnitsa, Ukraine

Received: April 04, 2014 / Revised: April 11, 2014 / Accepted: May 30, 2014

© Ranskiy A., Didenko N., 2014

Abstract. Complex compounds based on arylamides of benzimidazol-2-thiocarboxylic acid of the general formula [Cu(HL)Cl₂]₂ have been synthesized *via* direct method. Their physico-chemical properties have been investigated.

Keywords: thioamide ligands, cuprum(II), direct synthesis.

1. Introduction

Recently the obtaining of coordinating compounds from zero-valent metals and organic ligands in anhydrous solvents is of keen interest, as well as the investigation of their electro-magnetic, mechanical, chemical and biological properties [1-3]. This interest is caused not only by preparative meaning of the direct synthesis but by the possibility to obtain heterometal coordinating compounds with various metals as well [4]. It is very important for the production of new materials with predetermined properties.

Meanwhile, the obtaining of complex compounds of transition 3*d*-metals and thioamide ligands *via* direct synthesis is actually unstudied, despite their wide use as antiwear and antifriction additives to oils [5-10], promoters of unsaturated rubbers sulphuric curing [11] and biologically active compounds [12, 13]. Until recently such complex compounds were obtained *via* only traditional methods [14, 15] that did not allow to use all advantages of direct synthesis [1, 2, 16, 17].

The aim of this work is to develop methods of direct synthesis of cuprum(II) complex compounds based on arylamides of benzimidazol-2-thiocarboxylic acid and to investigate their physico-chemical properties.

2. Experimental

2.1. Materials and Methods

For the synthesis of complex compounds $[Cu(HL)Cl_2]_2$ we used cuprum metal powder with mass

part \geq 99.5 % and particles size of 8.0 ± 1.1 µm (75 vol %) which were determined using microsedimentometer Saishin SKC-2000S (Japan). Cuprum(I) oxide and crystalohydrate CuCl₂·2H₂O were of P.A. purity. Organic solvents (CH₃OH, isopropyl alcohol (IPA), dimethylsulphoxide (DMSO)) and chlorine-containing hydrocarbons (ChH): CCl₄, CHCl₃, C₂HCl₅, *t*-C₄H₉Cl were purchased from Aldrich and Merck and used without additional purification. Cuprum(II) content in the synthesized compounds was determined by atom-absorptive spectroscopy using C-115 PKRS spectrometer. Elemental analysis for nitrogen content was carried out by the Kjeldahl method and for sulfur content – by the Schoniger method [17].

IR-spectra of ligands and complex compounds within $4000-400 \text{ cm}^{-1}$ were recorded using Specord 75 IR. The samples were prepared as tablets with KBr.

Arylamides of benzimidazol-2-thiocarbonic acid (HL): $C_7H_5N_2C(=S)NHC_6H_4R^{1-3}-4$, $(R^{1-3} = H, CH_3, Br)$ were synthesized by the procedure described in [4].

2.2. Direct Methods of Complex Compounds [Cu(HL)Cl₂]₂ Synthesis

A. Di(m-chloro-)-dichloro-bis[benzimidazol-2-N-(phenyl)carbothioamide]dicuprum(II), I. The solution of benzimidazol-2-N-(phenyl)carbothioamide (3.80 g, 15.0 mmol) in 200 ml of hot anhydrous IPA was acidified by 9 ml (90.0 mmol) of 30 % chloric acid. Then 0.95 g (15.0 mmol) of cuprum powder was added under stirring. The obtained mixture was sharply cooled to 293 K and sustained for 11 h under intensive stirring. The formed precipitate of greenish-brown color was filtrated using Schott filter, washed by anhydrous IPA (3×10 ml) and dried in a drying oven at 363-373 K. Product yield was 3.37 g (58 %); melting point was 508-511 K.

Compounds **II** and **III** were synthesized by the same method. Their physico-chemical characteristics are represented in Table 1.

B. Di(m-chloro-)-dichloro-bis[benzimidazol-2-N-(4-methylphenyl)carbothioamide]dicuprum(II), IIe. 9.0 ml (80 mmol) of tert-butylchloride was added to the solution of 0.80 g (3.0 mmol) of benzimidazol-2-N-(4methylphenyl)carbothioamide in 3 ml of DMSO. Then 0.19 g (3.0 mmol) of cuprum powder was added. The obtained mixture was sustained at 293 K for 2.5 h under stirring. Then the reaction flask was equipped by a back condenser, the temperature was raised to 333 K, the reaction mass was sustained for 30 min, cooled to 293 K and diluted by 15 ml of methyl alcohol. In the end of the reaction 2.2 ml (22.0 mmol) of 30 % chloride acid was added and the mixture was sustained for 10 min. The formed precipitate of green color was filtrated using Schott filter, washed by methyl alcohol (3×5 ml) and dried in the drying oven at 363-373 K. Product yield was 1.00 g (83%): the melting point was 487-492 K.

Compounds **IIb-IId** were synthesized by the same method. Their physico-chemical characteristics are represented in Table 1.

C. Di(m-chloro-)-dichloro-bis[benzimidazol-2-N-(4-brominephenyl)carbothioamide]dicuprum(II), IIIb. 0.43 ml (3.0 mmol) of cuprum(I) oxide was added to the solution of 2.0 g (6.0 mmol) of benzimidazol-2-N-(4brominephenyl)carbothioamide in 120 ml of hot anhydrous IPA acidified by 12 ml (120.0 mmol) of 30 % chloride acid. The obtained mixture was sustained at 333 K for 3.5 h under stirring. The formed precipitate of green color was filtrated using Schott filter, washed by anhydrous IPA (3×5 ml) and dried in drying oven at 363–373 K. Product yield was 2.21 g (79 %); the melting point was 492–495 K. Physico-chemical characteristics of obtained coordination compound **IIIb** are represented in Table 1.

2.3. Counter Method of Complex Compounds [Cu(HL)Cl₂]₂ Synthesis

D. Di(m-chloro-)-dichloro-bis[benzimidazol-2-N-(phenyl)carbothioamide]dicuprum(II), Ia. 1.6 ml (16.0 mmol) of 30 % chloride acid and 1.04 g (6.1 mmol) of CuCl₂·2H₂O diluted in 15 ml of hot anhydrous IPA were added to the solution of 1.52 g (6.0 mmol) of benzimidazol-2-N-(phenyl)carbothioamide in 50 ml of hot anhydrous IPA. The obtained mixture was stirred at 318–323 K for 5–10 min. The formed precipitate of green color was filtrated using Schott filter, washed by anhydrous IPA (3x10 ml) and dried in the drying oven at 363–373 K. Product yield was 2.28 g (98 %); the melting point was 512–513 K.

Compounds **IIa** and **IIIa** were synthesized by the same method. Their physico-chemical characteristics are represented in Table 1.

3. Results and Discussion

3.1. Synthetic Aspects of Complex Compounds [Cu(HL)Cl₂]₂ Obtaining

The complex compounds of the formula $[Cu(HL)Cl_2]_2$ were synthesized according to the general scheme:

$$2Cu^{0} - A + 2HL, + O_{2}, + 4HCl \qquad [Cu(HL)Cl_{2}]_{2}$$

$$2Cu^{0} - B + 2HL, + ChH \qquad [II, IIIa, IIIb] + 2HL, + H^{+} - D - CuCl_{2} + 2HL, + H^{+} - CUCl_{2} + 2HL, + H^{+}$$

HL: $C_7H_5N_2C(=S)NHC_6H_4R^{1-3}$; $R^1 = H$, I, Ia; $R^2 = 4$ -CH₃, II, IIa-IIe; $R^3 = 4$ -Br, III, IIIa, IIIb; ChH: CCl₄, CHCl₃, C_2HCl_5 , *t*-C₄H₉Cl.

Compounds **I-III** (method A) were obtained using a proton-donor oxidative system HL–ROH–HCl– O_2 according to the reaction in (1). In such a system the organic ligand (HL) and organic solvent (HSolv: CH₃OH and C₃H₇OH) cannot compete with hydrogen chloride as a source of protons while joining oxygen in accordance with the reaction (2):

$$\begin{array}{c} +2H^{+} \\ \downarrow \\ Cu^{0} & 1/2O_{2} \\ +2\overline{c} \\ \end{array} \xrightarrow{2+} CuCl_{2} + H_{2}O \end{array}$$
(2)

It is obvious that the oxidation rate of zero-valent cuprum and formation of complex compounds $[Cu(HL)Cl_2]_2$ essentially depend on the molar ratio $v(HCl)/v(Cu^0)$. Experimental results which confirm this dependence are represented in Table 2 and Figs. 1 and 2. The increase of $v(HCl)/v(Cu^0) \ge 10$:1 actually has not influence on the yield of resulting metal-chelates (Fig. 1) and the decrease of the mentioned ratio doubles the reaction time (Fig. 2).

~	
01	
1	
12	
5	

Physico-chemical properties of cuprum(II) complex compounds of the general formula [Cu(HL)Cl₂]₂

Com-	Method	Я	Cl source in the	Solvent	Color	Melting	-13	Founded Calculated	0/0*	Gross-formula	Yield, %
nunod			comprexes			boilit, N	z	s	Cu		
-	A	H	HCI, 30 %	IPA, anh.	Greenish- brown	508-511	10.51 10.84	7.91 8.27	16.67 16.39	C24H22Cl4N6S2Cu2	58
la	D	Ĥ	CuCl ₂ - 2H ₂ O	IPA, anh.	Green	512-513	10.51	8.59	16.08 16.39	C ₂₈ H ₂₂ Cl ₄ N ₆ S ₂ Cu ₂	86
=	A	4-CH ₃	HCI, 30 %	CH ₃ OH, anh.	Chlorine	482-489	10.24 10.46	7.98	<u>16.27</u> 15.82	C ₃₀ H ₂₆ Cl ₄ N ₆ S ₂ Cu ₂	81
IIa	D	4-CH3	$CuCl_2 \cdot 2H_2O$	IPA, anh.	Vinous-brown	490-491	10.15	7.98	14.42 15.82	C ₃₀ H ₂₆ Cl ₄ N ₆ S ₂ Cu ₂	17
4U	В	4-CH3	CC14, 80 %	DMSO, 20 %	Green	478-488	10.08	7.98	<u>15.43</u> <u>15.82</u>	C ₃₀ H ₂₆ Cl ₄ N ₆ S ₂ Cu ₂	52
IIc	В	4-CH ₃	CHCl ₃ , 80 %	DMSO, 20 %	Green	481-490	10.23	7.87	<u>15.37</u> <u>15.82</u>	$C_{30}H_{26}Cl_4N_6S_2Cu_2$	11
PII	В	4-CH ₃	C2HCls, 80 %	DMSO, 20 %	Yellow-green	476-483	10.17	$\frac{7.76}{7.98}$	<u>15.30</u> 15.82	$C_{30}H_{26}Cl_4N_6S_2Cu_2$	79
Ile	в	4-CH ₃	t-C4H9Cl, 80 %	DMSO, 20 %	Green	487-492	10.52	7.98	<u>15.71</u> <u>15.82</u>	C ₃₀ H ₂₆ Cl ₄ N ₆ S ₂ Cu ₂	83
H	A	4-Br	HCl, 30 %	CH ₃ OH, anh.	Deep green	493-497	8.95 9.00	7.04	<u>13.44</u> <u>13.62</u>	$C_{28}H_{20}Cl_4Br_2N_6S_2Cu_2$	84
IIIa	D	4-Br	CuCl ₂ · 2H ₂ O	IPA, anh.	Green	496-499	<u>9.24</u> 9.00	7.16 6.87	<u>13.51</u> 13.62	$C_{28}H_{20}Cl_4Br_2N_6S_2Cu_2$	86
4111	C	4-Br	HCI, 30 %	IPA, anh.	Green	492-495	9.08 9.00	<u>6.93</u> 6.87	<u>13.21</u> <u>13.62</u>	$C_{28}H_{20}Cl_4Br_2N_6S_2Cu_2$	62

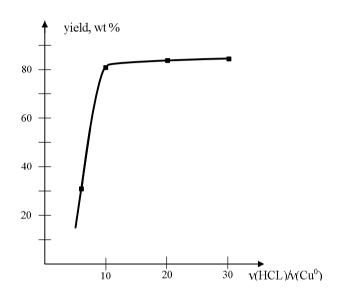
373

Table 2

Synthesis conditions of some cuprum(II) complex compounds of the general formula [Cu(HL)Cl₂]₂

Com-		Proton-donor		Tempe-	Time,	Molar ratio		Yield
pound	R	solvent	HCl, %	rature, K	h	$\nu(\text{HL})/\nu(\text{Cu}^0)$	$v(\text{HCl})/v(\text{Cu}^0)$	%
Ι	Н	IPA, anh	30	298	11.0	$v(HL^{1})/v(Cu^{0}) = 1:1$	6:1	58
II	4-CH ₃	CH ₃ OH, anh	30	298	5.3	$v(HL^2)/v(Cu^0) = 1:1$	10:1	81
III	4-Br	CH ₃ OH, anh	30	298	1.3	$v(HL^3)/v(Cu^0) = 1:1$	30:1	84

Note: chlorine source in the complex compounds $[Cu(HL)Cl_2]_2$ – chloric acid; R – substituent in thioamide phenyl radical $C_7H_5N_2C(=S)NHC_6H_4R^{1-3}$; R¹ = H, R² = 4-CH₃, R³ = 4-Br.



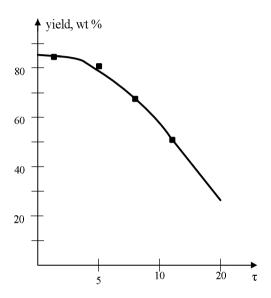


Fig. 1. Dependence of $[Cu(HL)Cl_2]_2$ yield on the molar ratio $v(HCl)/v(Cu^0)$

The conditions of **I-III** complex compounds obtained by method A are represented in Table 2.

Compounds **IIb-IIe** (method B) were obtained using two-stage oxidative system:

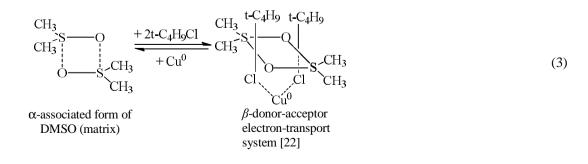
- at the first stage $HL - DMSO - t-C_4H_9Cl$ (dissolving of metal cuprum);

- at the second stage $HL-DMSO-CH_3OH-HCl-O_2$ (formation of resulting metal-chelates) in accordance with the reaction in Scheme (1).

At the same time the determinative factor is a dissolving of zero-valent cuprum under the action of oxi-

Fig. 2. Dependence of $[Cu(HL)Cl_2]_2$ yield on the reaction time at different molar ratio $v(HCl)/v(Cu^0)$

dative system HL – $t-C_4H_9Cl$ – DMSO. At room temperature thioamides and dimethylsulphoxide as an aprotic solvent with high solvating (coordinating) ability (DN = 29.8) [19] forms complexes with charge transfer (CCT): (CH₃)₂SO-HL [20] and deactivates in such a way their coordinating ability. The dissolving of zero-valent cuprum under the action of oxidative system $t-C_4H_9Cl$ – DMSO (I stage) occurs with the formation of possible molecular complexes [21] on the metal surface (Scheme 3) followed by chemical transformations (4)–(6).



$$2(CH_3)_3C \xrightarrow{\cdot} C_1 + 2\bar{e}(Cu^0) \longrightarrow (CH_3)_3C - C(CH_3)_3 + 2CuCl (4)$$

$$2\overset{+}{\text{CuCl}} + 4\text{DMSO} \longrightarrow [\overset{+}{\text{Cu(DMSO)}_2\text{Cl}}]_2$$
(5)
$$\Sigma \times (3 \text{ b)} \times (3 \text{ b)}$$

$$\xrightarrow{\text{2DMSO}} [Cu(DMSO)_2CI]_2 + (CH_3)_3C - C(CH_3)_3$$

$$(6)$$

At the same time it is necessary to examine the reaction (4) as one-electron oxidation of metal cuprum followed by the formation of [Cu(DMSO)₂Cl]₂ dimeric complex and recombination of possible tert-butyl radicals $(CH_3)_3C^{\bullet}$ to 2,2,3,3-tetramethylbutane. It should be noted that cuprum(I) chloride is stabilized due to [Cu(DMSO)₂Cl]₂ complex formation and its transfer from metal surface into the solution [23]. The resulting complex [Cu(HL)Cl₂]₂ is formed under the action of HL – $DMSO - CH_3OH - HCl - O_2$ oxidative system due to the heating to 333 K for 30 min (II stage). At the same time the decomposition takes place according to the scheme: $HL \cdot DMSO \rightarrow HL + DMSO$. The additional introduction of methyl alcohol to the system increases the oxidation rate $Cu^+ \rightarrow Cu^{2+}$ in the similar systems [22]. The second stage of zero-valent cuprum oxidation proceeds according to the reaction (7):

$$\begin{array}{c} + \\ [Cu(DMSO)_{2}CI]_{2} & + \frac{2HL + 1/2O_{2}, + 2HCI}{-H_{2}O} \\ + \frac{2HL + 1/2O_{2}, + 2HCI}{-H_{2}O} & + \frac{2+}{[Cu(HL)Cl_{2}]_{2}} + 4DMSO \end{array}$$
(7)

Adding (6) and (7) we obtain the general equation of zero-valent cuprum oxidation in the presence of chlorine-containing hydrocarbons:

$$2(CH_{3})_{3}CCI + 2HL + 2Cu^{0} \xrightarrow{+1/2O_{2}, +2HCl} \xrightarrow{-H_{2}O} (8)$$

$$\xrightarrow{+1/2O_{2}, +2HCl} = [Cu(HL)Cl_{2}]_{2} + (CH_{3})_{3}C - C(CH_{3})_{3}$$

As follows from Eq. (8), the contribution of chloride ligands into the resulting coordinating compounds **IIb-IIe** is equivalent: 50 % due to the reduction of t-C₄H₉Cl and 50 % – due to Cl⁻ anion of chlorine acid. The conditions of compounds **IIb-IIe** obtaining *via* method B are given in Table 3.

The compound **IIIb** (method C) was obtained using cuprum(I) oxide and proton-donor oxidative system $HL - i-C_3H_7OH - HCl - O_2$ in accordance with the reaction given in Scheme 1. To our mind the obtaining of $[Cu(HL)Cl_2]_2$ via method C is not a classic direct synthesis including zero-valent cuprum oxidation because

cuprum is already in the oxidated form Cu_2^+O and reoxidized according to the reaction (9):

$$\overset{+ 4\mathrm{H}^{+}}{\checkmark} \overset{+}{\checkmark} \overset{+}{\checkmark} \overset{+}{\checkmark} \overset{-}{\checkmark} \overset{-}{\checkmark} 2\mathrm{Cu}\mathrm{Cl}_{2} + 2\mathrm{H}_{2}\mathrm{O}$$

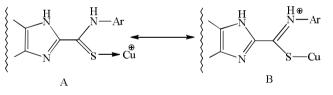
$$\overset{+ 2\overline{c}}{\checkmark} \overset{+}{\checkmark} \overset{-}{\checkmark} \overset{-}{\checkmark} (9)$$

It is obvious that the same regulations are typical of this interaction and above-mentioned method A (Scheme 2).

3.2. IR-Spectroscopic Investigations

The compositions of the synthesized compounds **I**-**III**, **Ia**, **IIa-IIe**, **IIIa**, **IIIb** were determined using elemental analysis (Table 1) and their structure – using IR-spectroscopy. We compared the vibrations of thioamide ligands, namely N–H bond of thioamide group and benzimidazol fragment, as well as vibrations of -C(=S)NH- thioamide group (having complex valentdeformational nature) with similar vibrations in the complex compounds. Thioamides have stretching vibrations of thioamide group v(N-H) of the mean intensity in the area of 3356–3256 cm⁻¹, weak vibrations v(N-H) of heterocyclic fragment in the area of 3095–3060 cm⁻¹ and complex vibrations of thioamide group which were interpreted as vibrations "B"-, "D"- and "E"-bands [24] (Table 4).

While forming coordinating compounds the double character of $C \xrightarrow{\cdots} N$ fragment increases and order of C=S bond decreases due to the possible formation of boundary structures A and B:



The boundary structure B shifts stretching vibrations of thioamide group v(N-H) and v(C=N) toward the high field by 102–55 and 20–15 cm⁻¹, respectively ("B"-band). At the same time stretching vibrations v(N-H) of benzimidazol fragment are without changes indicating that cuprum(II) coordination with this fragment is absent. The significant increase of vibrations intensity of C=S group and its shift by 140–17 cm⁻¹ toward the high field is typical of stretching vibrations of thioamide group ("E"-band). Stretching vibrations of C–N group slightly shift (≈10 cm⁻¹) toward the high field (structure A). The obtained spectral data are in agreement with the results of other researchers [14, 25, 26] and confirm the structure of complex compounds of the general formula [Cu(HL)Cl₂]₂ obtained *via* direct and counter synthesis.

Anatoliy Ranskiy et al.

376

First stage situent in situent in situent in Solvent, % $T_r K$ Time, h Stoichiometric ratio of the reagents of the reagents $V(HL^1)V(Cu^0) = 1.0;$ $V(Cl_4)N(Cu^0) = 5.0;$ $DMSO, 20 %$ $V(HL^1)V(Cu^0) = 5.0;$ $V(Cl_4)N(Cu^0) = 5.0;$ $V(Cl_4)N(Cu^0) = 20.0$ cH ₃ $CCl_4 80\% +$ 274.1- $274.1-1.2-1.5 V(HL^2)V(Cu^0) = 2.0.0 cH3 DMSO, 20 \% 293 1.1-1.3 V(HL^2)N(Cu^0) = 2.0.0 cH3 DMSO, 20 \% 274.2 1.2-1.5 V(CHCl_3)N(DMSO) = 0.13; cCH3 DMSO, 20 \% 274.2 1.2-1.5 V(CHCl_3)N(DMSO) = 2.7; cH3 DMSO, 20 \% 274.2 1.2-1.5 V(CHCl_3)N(DMSO) = 2.7; cH4 DMSO, 20 \% 274.2 1.2-1.5 V(CHCl_3)N(DMSO) = 2.0; cH3 DMSO, 20 \% 274.2 1.2-1.5 V(CI)N(Cu^0) = 25.0 cH3 DMSO, 20 \% 274.1 V(L_2/H_3/N(Cu^0) = 28.0; cH3 DMSO, 20 \% 274.2 1.2-1.5 V(CI)N(Cu^0) = 25.0; cH3 DMSO, 20 \% 274.2- First stage Solvent, % T, K Time,h Stoichiometric ratio Solvent, % T, K Time,h Stoichiometric ratio Solvent, % T, K Time,h Stoichiometric ratio Solvent, % T, K N(HL')/v(Cu') = 1.0;v(CL)/v(DMSO) = 0.13;v(CU)/v(DMSO) = 0.13;v(CHCl3)/v(DMSO) = 0.14;v(CJHCl3)/v(DMSO) = 0.14;v(CJHCl3)/v(DMSO) = 0.14;v(CJHCl3)/v(DMSO) = 0.14;v(CJMSO, 20 % CHCl3, 80 %+ 298 1.0 v(HL2)/v(Cu') = 1.0;v(CJHCl3)/v(DMSO) = 0.14;v(CJMSO) = 0.14;v(CJMSO) = 0.20;v(CHCl3)/v(Cu') = 25.0 v(HL2)/v(Cu') = 25.0 v(HL2)/v(Cu') = 28.0;v(CCHL3)/v(DMSO) = 2.0;v(CCHL3)/v(DMSO) = 2.0;v(CCHL3)/v(Cu') = 28.0;v(CCH3)/v(Cu') = 28.0;v(CCH3)/v(Cu') = 28.0;v(CCH3)/v(Cu') = 28.0;v(CCH3)/v(Cu') = 28.0;First stage Solvent, % T, K Time,h Stoichiometric ratio Solvent, % T, K Solvent, % T, K Time,h Stoichiometric ratio Solvent, % T, K Solvent, % T, K Time,h Stoichiometric ratio Solvent, % T, K CCL4, 80% + 293 L1-L1.5 w(CCL4)/w(Cu0) = 5.0;w(CCL4)/w(Cu0) = 5.0; CH40H, 97 323-333 CHCL8, 80% + 293 L1-L1.5 w(CCL4)/w(Cu0) = 5.0;w(CHC14)/w(Cu0) = 2.0.0 214.0 323-333 CHCL8, 80 % + 293 L1-L1.3 w(CHC14)/w(Cu0) = 2.0.0 323-333 DMSO, 20 % 274.2 L2-L1.5 w(CHC14)/w(Cu0) = 5.0;w(CHC14)/w(Cu0) = 5.0; 323-333 DMSO, 20 % 274.2 L2-L1.5 w(CHC14)/w(Cu0) = 5.0; 214.0H, 80 323-333 C.HCL8, 80 % + 298 L0 w(CHC14)/w(Cu0) = 5.0; CH40H, 80 323-333 DMSO, 20 % 274.2 L2-L1.5 w(CHC14)/w(Cu0) = 5.0; CH40H, 80 323-333 FC4H6CL8, 80 % + 298 L0 w(HL2First stage Solvent, % T, K Time,h Stoichiometric ratio Solvent, % T, K Solvent, % T, K Time,h Stoichiometric ratio Solvent, % T, K Solvent, % T, K Time,h Stoichiometric ratio Solvent, % T, K CCL4, 80% + 274,1- 274,1- V(HL')V(Cu1) = 1.0;V(CL4)V(DMSO) = 0.13; CH3OH, 97 323-333 CCL4, 80% + 293 1.1 = 1.5 V(CL4)V(Cu0) = 2.0,0 20,0 323-333 CHC1, 80% + 233 1.1 = 1.5 V(CHC4) = 1.0; CH3OH, 97 323-333 CHC1, 80% + 293 1.1 = 1.5 V(CHC4) = 2.0,0 323-333 DMSO, 20% 274,2- 1.2 = 1.5 V(CHC4) = 2.0,0 323-333 DMSO, 20% 29% 1.0 V(CHC4) = 2.0,0 323-333 DMSO, 20% 29% 1.0 V(CHC4) = 2.0,0 323-333 DMSO, 20% 29% 1.1 = 1.5 V(CHC4) = 1.0; CH3OH, 400 323-333 DMSO, 20% 20% 274,1-First stage Solvent, % T, K Time, Stoichiometric ratio Solvent, % T, K $	First stage Solvent, % T, K Time, h Stoichiometric ratio Solvent, % T, K Time, h Stoichiometric ratio Solvent, % T, K Time, h Stoichiometric ratio Solvent, % T, K N(HL')/v(Cu') = 1.0; v(CL)/v(DMSO) = 0.13; v(CU)/v(DMSO) = 0.13; v(CHCl ₃)/v(DMSO) = 0.14; v(CJHCl ₃)/v(DMSO) = 0.14; v(CJHCl ₃)/v(DMSO) = 0.14; v(CJHCl ₃)/v(DMSO) = 0.14; v(CJMSO, 20 % CHCl ₃ , 80 %+ 298 1.0 v(HL ²)/v(Cu') = 1.0; v(CJHCl ₃)/v(DMSO) = 0.14; v(CJMSO) = 0.14; v(CJMSO) = 0.20; v(CHCl ₃)/v(Cu') = 25.0 v(HL ²)/v(Cu') = 25.0 v(HL ²)/v(Cu') = 28.0; v(CCHL ₃)/v(DMSO) = 2.0; v(CCHL ₃)/v(DMSO) = 2.0; v(CCHL ₃)/v(Cu') = 28.0; v(CCH ₃)/v(Cu') = 28.0; v(CCH ₃)/v(Cu') = 28.0; v(CCH ₃)/v(Cu') = 28.0; v(CCH ₃)/v(Cu') = 28.0;	First stage Solvent, % T, K Time, h Stoichiometric ratio Solvent, % T, K Solvent, % T, K Time, h Stoichiometric ratio Solvent, % T, K Solvent, % T, K Time, h Stoichiometric ratio Solvent, % T, K CCL4, 80% + 293 L1-L1.5 w(CCL4)/w(Cu ⁰) = 5.0; w(CCL4)/w(Cu ⁰) = 5.0; CH40H, 97 323-333 CHCL8, 80% + 293 L1-L1.5 w(CCL4)/w(Cu ⁰) = 5.0; w(CHC14)/w(Cu ⁰) = 2.0.0 214.0 323-333 CHCL8, 80 % + 293 L1-L1.3 w(CHC14)/w(Cu ⁰) = 2.0.0 323-333 DMSO, 20 % 274.2 L2-L1.5 w(CHC14)/w(Cu ⁰) = 5.0; w(CHC14)/w(Cu ⁰) = 5.0; 323-333 DMSO, 20 % 274.2 L2-L1.5 w(CHC14)/w(Cu ⁰) = 5.0; 214.0H, 80 323-333 C.HCL8, 80 % + 298 L0 w(CHC14)/w(Cu ⁰) = 5.0; CH40H, 80 323-333 DMSO, 20 % 274.2 L2-L1.5 w(CHC14)/w(Cu ⁰) = 5.0; CH40H, 80 323-333 FC4H6CL8, 80 % + 298 L0 w(HL2	First stage Solvent, % T, K Time, h Stoichiometric ratio Solvent, % T, K Solvent, % T, K Time, h Stoichiometric ratio Solvent, % T, K Solvent, % T, K Time, h Stoichiometric ratio Solvent, % T, K CCL4, 80% + 274,1- 274,1- V(HL')V(Cu ¹) = 1.0; V(CL4)V(DMSO) = 0.13; CH ₃ OH, 97 323-333 CCL4, 80% + 293 1.1 = 1.5 V(CL4)V(Cu ⁰) = 2.0,0 20,0 323-333 CHC1, 80% + 233 1.1 = 1.5 V(CHC4) = 1.0; CH ₃ OH, 97 323-333 CHC1, 80% + 293 1.1 = 1.5 V(CHC4) = 2.0,0 323-333 DMSO, 20% 274,2- 1.2 = 1.5 V(CHC4) = 2.0,0 323-333 DMSO, 20% 29% 1.0 V(CHC4) = 2.0,0 323-333 DMSO, 20% 29% 1.0 V(CHC4) = 2.0,0 323-333 DMSO, 20% 29% 1.1 = 1.5 V(CHC4) = 1.0; CH ₃ OH, 400 323-333 DMSO, 20% 20% 274,1-	First stage Solvent, % T, K Time, Stoichiometric ratio Solvent, % T, K T, K
---	--	--	--	--

4	
0	
9	
Ta	

IR-spectra of thioamides and their complex compounds of the general formula [Cu(HL)Cl₂]₂

		-N)v	v(N-H), cm ⁻¹			group -C	group -C(=S)NH-, cm ⁻¹			Cut-min-min-
punodulo	Compound General formula	thioamide	hetero-cyclic	"B.	"B"-band	.Q.,	"D"-band	e E av	"E"-band	Curiel VIDIAUOID,
		group	fragment	C=N	H-N	C-N	C=S	C=S	C-N	10
)	HL)	3356 m 3256 m	3060 w	1597 s 1540 s 1497 s	1384 vs 1310 m	1216 w	1168 m 1076 vs	948 m 900 m	754 s 734 s	1618, 1138, 1028, 688, 640, 492
1	HL ²	3340 m 3267 m	3067 w	1590 m 1550 vs	1380 vs 1313 m	1280 w	1183 m 1076 vs	ш 968	789 s 740 vs	2915, 1669, 1160, 1140, 668, 611, 494
1.1	HL	3260 m	3095 w	1596 s 1535 s 1488 s	1384 vs 1316 s	1280 w	1072 vs 1006 m	820 s	730 vs	1610, 950, 930, 620, 504, 432
1	[Cu(HL ¹)Cl ₂]2	3195 m	3062 w	1565 s	1449 s	1252 w	1140 w	960 vs	760 s 742 s	1606
la	[Cu(HL ¹)Cl ₂] ₂	3195 m 3145 m 3095 m	3060 w	1565 vs 1494 m	1450 s 1416 vs 1386 s	1244 w	1143 w 1091 w	963 vs	763 s 745 vs 696 vs	2962, 1606, 1507, 1324, 1205, 782
Ila	[Cu(IIL ²)Cl ₂]2	3155 m 3085 m	3060 w	1564 m 1512 vs	1435 s 1392 m	1258 vs	1177 s	963 s	742 s	2985, 2875, 1475, 1147, 1085, 1042, 1005, 921, 815
IIb	[Cu(HL ²)Cl ₂]2	3140 m	3065 w	1560 m 1510 m	1324 s	1250 m	1186 m	965 s	760 m 746 s	1145
IIIb	[Cu(HL ³)Cl ₂] ₂	3135 w	3065 w	1552 s	1486 vs 1440 s 1324 m	J240 w	1145 m 1080 m	961 vs 820 s	740 s	1608, 1592, 725, 492

377

4. Conclusions

Cuprum(II) complex compounds based on arylamides of benzimidazol-2-thiocarboxylic acid of the general formula [Cu(HL)Cl₂]₂ have been obtained *via* direct synthesis method.

We investigated the action of HL–ROH–HCl– O_2 oxidative system in alcohol medium, HL–DMSO–ChH (metal cuprum dissolving) and HL–DMSO–CH₃OH– O_2 (formation of resulting metal-chelates) two-stage oxidative system in halogen hydrocarbons medium. Within the frame of *b*-donor-acceptor electron-transport system we proposed the possible scheme of metal-chelates complex formation reaction of the general formula [Cu(HL)Cl₂]₂.

The composition and structure of the synthesized coordinating compounds have been confirmed by physico-chemical investigations and counter synthesis.

References

[1] Skopenko V.: Pryamoi Sintez Koordinatsyonnykh Soedineniy. Venturi, Kiev 1997.

[2] Garnovsky A., Ryabukhin Y and Kuzharov A.: Koord. Khimiya, 1984, **10**, 1011.

[3] Kokozei V.: Doct. thesis, Kyiv. Nats. Univ., Kyiv 1994.

[4] Kovbasyuk L., Vassilyeva O., Kokozei V. *et. al.*: J. Chem. Sos., Dalton Trans., 1998, 2735.

[5] Ranskiy A., Ploshenko I., Panasyuk A. *et al.*:Voprosy Khimii i Khim. Techn., 2003, **4**, 150.

[6] Ranskiy A., Ploshenko I., Panasyuk A. *et al.*:Voprosy Khimii i Khim. Techn., 2003, **6**, 177.

[7] Ranskiy A., Ploshenko I., Panasyuk A. *et al.*:Voprosy Khimii i Khim. Techn., 2004, **4**, 42.

[8] Ranskiy A., Panasyuk A. et al.:Voprosy Khimii i Khim. Techn., 2005, 2, 139.

[9] Ranskiy A., Panasyuk A. *et al.*:Voprosy Khimii i Khim. Techn., 2005, **5**, 47.

[10] Ranskiy A., Panasyuk A. and Mitrokhin A.:Voprosy Khimii i Khim. Techn., 2006, **4**, 36.

[11] Ovcharov V., Ranskiy A. and Nenashev G.: Kauchuk i Rezina, 1993, **6**, 1546.

[12] Ranskiy A., Panasyuk A., Shebitchenko L. *et al.*: Voprosy Khimii i Khim. Techn., 2008, **2**, 33.

[13] Didenko N. and Ranskiy A.: Visnyk Vinnytsa Polytechn. Inst., 2012, **3**, 182.

[14] Ranskii A., Bovykin B. and Kolyada B.: Rus. J. Coord. Chem, 1993, **19**, 232.

[15] Ranskiy A., Panasyuk A. et al.: Koord. Khimiya, 2002, 28, 229.

[16] Lavrentiev I. and Khidekel M.: Uspekhi Khimii, 1983, **52**, 596. [17] Harnovsky A., Kharisov B. and Gohon-Zorilla G.: Uspekhi Khimii, 1995, **64**, 215.

[18] Klimova V.: Osnovnye Micrometody Analiza Organicheskykh Soedineniy. Khimiya, Moskwa 1975.

[19] Buchikhin E., Chekmarev A. and Bobyrenko N.: Zh. Neorg. Khimii, 2010, **55**, 847.

[20] Ranskiy A., Vakylenko M. and Shebitchenko L.: Voprosy Khimii i Khim. Techn., 2002. 1, 42.

[21] Kurskov S., Ivleva I., Lavrientiev I. et al.: Izv. Acad. Nauk SSSR, 1976, 7, 1442.

[22] Shirshova L. and Lavrientiev I.: Izv. Acad. Nauk SSSR, 1990, 11, 2625.

[23] Letuchiy Ya., Lavrientiev I. and Khidekel N.: Koord. Khimiya, 1982, **11**, 1477.

[24] Jensen K. and Nielsen P.: Acta Chem. Scand., 1966, 20, 3.

[25] Hassnien M., Hassan A., Mortada W. *et al.*: Am. J. of Anal. Chem., 2011, **2**, 697.

[26] Reiss A., Mureseami M.: J. Chil. Chem. Soc., 2012, 57, 1409.

ПРЯМИЙ СИНТЕЗ КОМПЛЕКСНИХ СПОЛУК КУПРУМУ(II) НА ОСНОВІ ТІОАМІДНИХ ЛІГАНДІВ

Анотація. Методом прямого синтезу отримано комплексні сполуки на основі ариламідів бензімідазол-2тіокарбонової кислоти загальної формули [Cu(HL)Cl₂]₂ та досліджено їх фізико-хімічні властивості.

Ключові слова: тіоамідні ліганди, купрум(ІІ), прямий синтез.